Informed Delivery® by USPS

December 2024 Informed Delivery® User Survey | Aggregated Results

811 respondents in 833 ZIP Code™ locations

USER SATISFACTION

91%

ARE SATISFIED OR VERY SATISFIED with the Informed Delivery feature.

NET PROMOTER SCORE for the Informed Delivery feature on an NPS scale between -100 and +100.

WHY INFORMED DELIVERY®?



I use it as part of my routine to keep track of my mail.



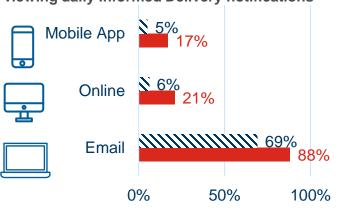
I use it as part of my routine to keep track of my packages.



I like to know what mail or packages are arriving when I'm out of town.

NOTIFICATIONS

Percent of respondents who use each method for viewing daily Informed Delivery notifications



USER TESTIMONIALS

Keep track, so I don't have to go 100 yrds in dark to mailbox

I like to know what mail and packages are arriving each day

I am able to report mail or packages that were not delivered as expected

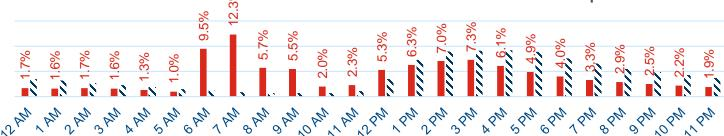
I just like to know whether or not I need to pick up my mail/packages that day or if they can wait until next day.

ENGAGEMENT BY TIME OF DAY

User activity from 12/2/2024 – 12/30/2024, shown in local time.

S Used Exclusively ■ Used

■% of Opens >>% of Clicks





Informed Delivery® by USPS

December 2024 Informed Delivery® User Survey | Aggregated Results

811 respondents in 833 ZIP Code™ locations

MAIL USE PROFILE



Of respondents said they check their Informed Delivery at least once a day.



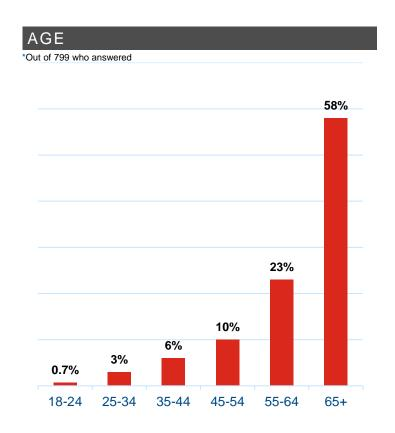
\$20,000

\$34,999

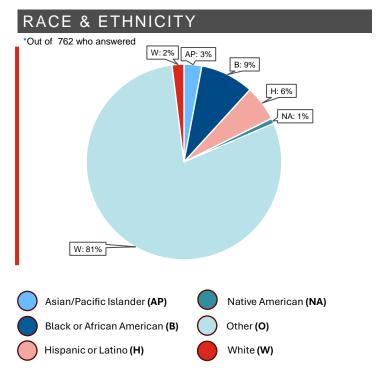
Indicated they check their physical mailbox every day or almost every day.



0.2% OTHER



\$49,999



HOUSEHOLD INCOME *Out of 538 who answered 12% 13% 13% 19% 14% 30% Under \$20,000 - \$35,000 - \$50,000 - \$75,000 - Over

\$99,999

\$100,000

\$74,999